

Open Access Repository www.ssoar.info

The Time-Series Properties of Norwegian Inflation and Nominal Interest Rate

Österholm, Pär

Postprint / Postprint Zeitschriftenartikel / journal article

Zur Verfügung gestellt in Kooperation mit / provided in cooperation with: www.peerproject.eu

Empfohlene Zitierung / Suggested Citation:

Österholm, P. (2009). The Time-Series Properties of Norwegian Inflation and Nominal Interest Rate. *Applied Economics*, *41*(10), 1303-1309. <u>https://doi.org/10.1080/00036840701537828</u>

Nutzungsbedingungen:

Dieser Text wird unter dem "PEER Licence Agreement zur Verfügung" gestellt. Nähere Auskünfte zum PEER-Projekt finden Sie hier: <u>http://www.peerproject.eu</u> Gewährt wird ein nicht exklusives, nicht übertragbares, persönliches und beschränktes Recht auf Nutzung dieses Dokuments. Dieses Dokument ist ausschließlich für den persönlichen, nicht-kommerziellen Gebrauch bestimmt. Auf sämtlichen Kopien dieses Dokuments müssen alle Urheberrechtshinweise und sonstigen Hinweise auf gesetzlichen Schutz beibehalten werden. Sie dürfen dieses Dokument nicht in irgendeiner Weise abändern, noch dürfen Sie dieses Dokument für öffentliche oder kommerzielle Zwecke vervielfältigen, öffentlich ausstellen, aufführen, vertreiben oder anderweitig nutzen.

Mit der Verwendung dieses Dokuments erkennen Sie die Nutzungsbedingungen an.



Terms of use:

This document is made available under the "PEER Licence Agreement ". For more Information regarding the PEER-project see: <u>http://www.peerproject.eu</u> This document is solely intended for your personal, non-commercial use.All of the copies of this documents must retain all copyright information and other information regarding legal protection. You are not allowed to alter this document in any way, to copy it for public or commercial purposes, to exhibit the document in public, to perform, distribute or otherwise use the document in public.

By using this particular document, you accept the above-stated conditions of use.







The Time-Series Properties of Norwegian Inflation and Nominal Interest Rate

Journal:	Applied Economics	
Manuscript ID:	APE-06-0493.R1	
Journal Selection:	Applied Economics	
Date Submitted by the Author:	10-Jun-2007	
Complete List of Authors:	Österholm, Pär; Uppsala University, Department of Economics	
JEL Code:	C22 - Time-Series Models < C2 - Econometric Methods: Single Equation Models < C - Mathematical and Quantitative Methods, C32 - Time-Series Models < C3 - Econometric Methods: Multiple/Simultaneous Equation Models < C - Mathematical and Quantitative Methods, E31 - Price Level Inflation Deflation < E3 - Prices, Business Fluctuations, and Cycles < E - Macroeconomics and Monetary Economics, E43 - Determination of Interest Rates Term Structure of Interest Rates < E4 - Money and Interest Rates < E - Macroeconomics and Monetary Economics	
Keywords:	: Unit root, Mean reversion, Fisher hypothesis	



The Time-Series Properties of Norwegian Inflation and Nominal Interest Rate[#]

Pär Österholm* Department of Economics, Uppsala University

Abstract

This paper investigates the time-series properties of Norwegian inflation and nominal interest rate using annual data from 1850 to 2004. A number of different univariate unit-root tests are employed to examine whether the time series are mean reverting or generated by unit-root processes. Results show very strong evidence in favour of mean reversion in inflation but a unit root in the nominal interest rate. This implies that there exists no long-run relationship between these two variables, a conclusion which is further supported by cointegration tests and estimated vector error correction models. The cointegration analysis also points to an important potential pitfall when using cointegration techniques on systems where some variables are stationary processes.

JEL Classification: C22, C32, E31, E43 *Keywords:* Unit root, Mean reversion, Fisher hypothesis

[#] I am grateful to an anonymous referee for valuable comments on this paper. Financial support from Jan Wallander's and Tom Hedelius' foundation is gratefully acknowledged.

^{*} Correspondence: Department of Economics, Uppsala University, Box 513, 751 20 Uppsala, Sweden e-mail: <u>par.osterholm@nek.uu.se</u> Phone: +1 202 378 4135

1. Introduction

The time-series properties of nominal interest rates and inflation have been a field of much empirical research. This focus is not surprising since the time-series properties in many cases can provide important information regarding the relevance of different economic hypotheses. For example, with a foundation in the efficient market hypothesis, it can be argued that the nominal interest rate should be generated by a unit-root process. A potential unit root in the nominal interest rate also raises the question of a unit root in inflation. As it is commonly assumed in the literature – see, for example, Fama (1975) and Crowder and Hoffman (1996) – that the real interest rate is either constant or a stationary process, the nominal interest rate and inflation need to be integrated of the same order for the Fisher hypothesis to be empirically relevant.¹ However, the time-series properties of these variables are not only interesting for distinguishing between different economic hypotheses, they can also determine which methodological approaches could be employed to test a particular hypothesis. For example, cointegration techniques – which are associated with a number of advantages – can be used when variables are generated by unit-root processes. Accordingly, knowledge about the presence or absence of unit roots in inflation and interest rates are important from several perspectives.

This paper aims to establish the time-series properties of Norwegian inflation and nominal interest rate. There is little previous research addressing this question but given the interesting historical features of the Norwegian economy – for example, the low rate of unemployment during the 1970s and 1980s when making international comparisons and the development of a substantial oil sector since the early 1970s – there are reasons to investigate the behaviour of these key variables more closely. In particular, we will focus on whether inflation and the nominal interest rate are mean reverting or unit-root processes. This will be done by employing a range of univariate unit-root tests to the two series. Relying on unit-root tests for inference, this paper is similar to a reasonably large literature in this field; see, for example, Campbell and Shiller (1991), Culver and Papell (1997), Wu and Chen (2001), Charemza *et al.* (2005) and Basher and Westerlund (2006). A novelty of this paper is the dataset used; we apply the unit-root tests to a very long

¹ Whilst a constant or mean-reverting real interest rate has found plenty of support in the literature and is a common modelling choice, this assumption has also been questioned; see, for example, Mills and Stephenson (1985) and Rose (1988).

sample of annual data from 1850 to 2004 of the variables in question. Usage of such a long sample has benefits from an econometric point of view. It is well-known that for the sample sizes typically available in macroeconomics, the power of Dickey-Fuller type unit-root tests is generally low for highly persistent, but stationary, time series; see, for example, Froot and Rogoff (1995). By using longer series, we should hence improve the power of the tests. This point is particularly interesting when considering the commonly stated claim that it is the span of the data – rather than sampling frequency – that is most important for being able to distinguish if a time series has a unit root or is stationary.² Apart from establishing the univariate time-series properties of the two variables, this paper also aims to relate the two variables to each other. The main question in this aspect will be the relevance of the Fisher hypothesis. Both the unit-root tests and cointegration analysis will be used for this purpose.

Results from the unit-root tests unambiguously support the conclusion that the nominal interest rate is generated by a unit-root process, whereas inflation is stationary. These results are further confirmed by the cointegration analysis and estimated vector error correction models. This implies that the traditional Fisher hypothesis is not supported by the Norwegian data.³ Moreover, the analysis based on vector error correction models also points to an important potential pitfall: Using cointegration techniques on systems where some variables may be stationary processes, both the number of cointegrating vectors and restrictions on these vectors should be carefully investigated.

The rest of this paper is organised as follows. In Section two, data are presented and unitroot tests and cointegration analysis are conducted. Section three concludes.

2. Empirical analysis

The empirical analysis uses annual data on Norwegian nominal interest rate and CPI inflation – i_t and π_t respectively – from 1850 to 2004. The nominal interest rate is given by the yield on the most actively traded maturities of long-term government bonds;

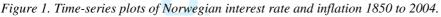
² An early reference pointing this out is Shiller and Perron (1985)

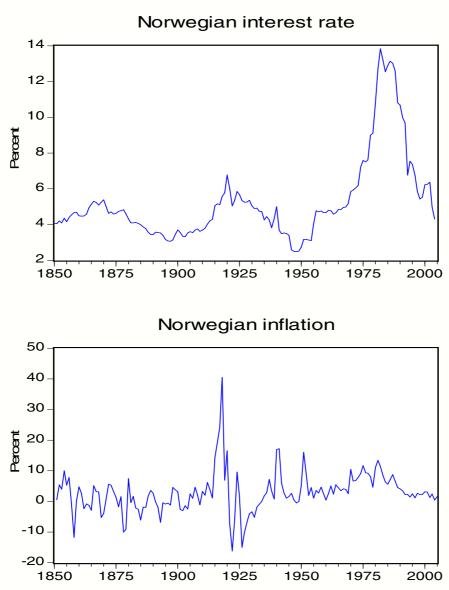
³ As a comparison to the results based on the Norwegian dataset, we also conduct the same analysis using monthly US data ranging from April 1953 to July 2005.

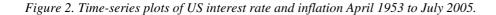
Submitted Manuscript

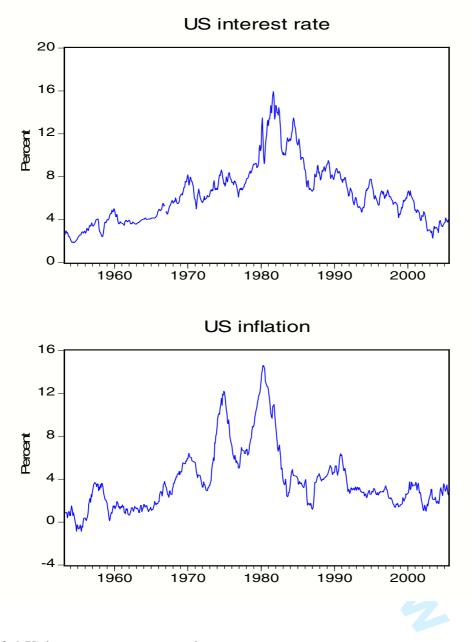
numbers are averages of monthly observations. Data were provided by Norges Bank and are thoroughly discussed in Eitrheim *et al.* (2004). Time-series plots of the two variables are presented in Figure 1.

In addition to using the novel Norwegian dataset, we will also – in order to facilitate comparisons – use some much more traditional data. These consist of monthly observations of US nominal interest rate – given by the yield on the five-year government bond – and year-ended CPI inflation from April 1953 to July 2005. The US data were taken from the FRED database of the Federal Reserve Bank of St Louis and are shown in Figure 2.









2.1 Unit roots or mean reversion

Turning to the empirical analysis of the data, we initially investigate the time series using five different unit-root tests: The Augmented Dickey-Fuller test (Said and Dickey, 1984), the Phillips and Perron (1988) (PP) test, the Kapetanios *et al.* (2003) test, the Zivot and Andrews (1992) test and the KPSS (Kwiatkowski *et al.*, 1992) test. The number of unit-root tests available for an empirical analysis of this kind is very large and the choice of which to use is clearly arbitrary. However, we believe that the five tests chosen here provide a sensible range as they address three different issues that could be important.

First, the first four tests test whether the time series in question has a unit root versus the alternative hypothesis of stationarity; the KPSS test on the other hand reverses the burden of proof as it has mean reversion under the null hypothesis. Second, the KSS test offers a method to test for potential non-linear mean reversion, a data generating process which standard unit root tests tend to have poor power properties against; see, for example, Michael *et al.* (1997). Third, by employing the Zivot and Andrews test – where we allow for an endogenously determined breakpoint in the intercept – the poor power of Dickey-Fuller type tests when structural breaks are present is addressed.⁴ As a general principle, we do believe that structural breaks too often are used with the benefit of hindsight to control for something that was difficult to anticipate and that it therefore should be used very restrictively in empirical work.⁵ We will, however, nevertheless allow for a break in the intercept of the time series in question to ensure that our conclusions are robust to that possibility. Taken together, we conclude that the tests actually employed in this paper appear well-suited for our purpose.

As all tests – except the Kapetanios *et al.* (2003) (KSS) test – have been standard tools in the macroeconomic literature for more than a decade now, they will not be presented to the reader. We will, however, describe the KSS test a little more closely. This tests the null hypothesis of a unit root against the alternative hypothesis of a globally stationary exponential smooth-transition autoregressive (ESTAR) process.⁶ The test is based on estimation of

$$\Delta x_t = \lambda x_{t-1}^3 + \sum_{j=1}^s \theta_j \Delta x_{t-j} + \psi_t,$$

⁽¹⁾

⁴ See, for example, Perron (1989).

⁵ Moreover, unit-root tests that allow for structural breaks – such as Perron (1989), Zivot and Andrews (1992) and Vogelsang and Perron (1998) – have some well-documented shortcomings. One well-known problem is the risk of spurious rejection of the null hypothesis when the breakpoint is chosen endogenously; see, for example, Nunes *et al.* (1997) and Lee and Strazicich (2001).

⁶ In an ESTAR model, the speed of mean reversion is not constant. Instead, the process can display unit root behaviour in the region close to its equilibrium but strong mean reversion when the process is far from its mean.

where x_t refers to demeaned values of the original time series, \tilde{x}_t and $\psi_t \sim iid(0, \sigma_{\psi}^2)$.⁷ For all time series under investigation, the null hypothesis $H_0: \lambda = 0$ is then tested versus $H_1: \lambda < 0$ using the *t*-statistic on $\hat{\lambda}$. The null hypothesis of a unit root is rejected for large negative values of the test statistic; critical values can be found in Kapetanios et al. (2003).

In the ADF, Zivot and Andrews and KSS tests, we must first determine lag length in the test equations. For the ADF and Zivot and Andrews tests, we employed the Akaike (1974) information criterion for this purpose. Regarding lag length in the KSS test regressions, this was set equal to that of the ADF test. Kapetanios et al. (2003) pointed out that linear dynamics can be seen as a first-order approximation if the true augmentations are nonlinear in nature. For the PP and KPSS tests, a Newey-West estimator was employed to correct for serial correlation in the residuals. All tests are conducted allowing for mean reversion around a constant level different from zero. We do not allow for any time trends, as we argue that linear time trends in nominal interest rates or inflation are inconsistent with economic theory. Results from the unit-root tests can be found in Table 1.

Table 1. Results from unit-root tests.					
	Nor	Norway		United States	
	i_t	$\pi_{_t}$	i_t	$\pi_{_t}$	
ADF	-2.406	-6.298*	-1.904	-3.072*	
PP	-1.988	-6.259*	-1.706	-2.432	
KSS	-2.873	-6.446*	-2.836	-2.529	
ZA	-2.300	-6.913*	-3.105	-4.004	
KPSS	0.553*	0.395	0.813*	0.491*	

Table 1	. Results	from	unit-root	tests.
---------	-----------	------	-----------	--------

ADF, PP, KSS, ZA and KPSS are the test statistics from the Augmented Dickey-Fuller, Phillips and Perron, Kapetanios et al., Zivot and Andrews and KPSS tests respectively. significant at the 5% level

Turning to the results for Norway first, Table 1 presents what must be described as overwhelming evidence in favour of a unit root in the nominal interest rate and mean reversion in inflation. It is interesting to note that all five tests reach the same conclusion regarding each time series; such conclusive evidence is only rarely presented when different tests are applied to a macroeconomic time series. The finding that the nominal

⁷ The value of the delay parameter has been set to d = 1. Just like Taylor *et al.* (2001), we believe that that the delay parameter should be small.

Submitted Manuscript

interest rate and inflation appear to be integrated of different orders is interesting as we relate it to the Fisher hypothesis. As pointed out by, for example, Crowder and Hoffman (1996, p. 103), such a finding implies that "... *the textbook representation of the Fisher hypothesis may be rejected out of hand*".

The results for the United States are equally conclusive regarding the nominal interest rate – all five tests conclude that this is a unit root process. For the inflation rate though, we find that the US data have very different properties to the Norwegian. Whilst the results are a touch less conclusive, since only four out of five tests agree, we still believe that there is fairly strong evidence in favour of a unit root in the US inflation rate.⁸ Given that the nominal interest rate and inflation appear to be integrated of the same order, there is clearly a possibility that the Fisher hypothesis is valid in the United States. With these findings in mind we next turn to a closer inspection of how nominal interest rates and inflation relate to each other, with a particular focus on the Fisher hypothesis.

2.2 The Fisher hypothesis

A traditional formulation of the Fisher hypothesis is that the expected nominal interest rate over the period is equal to the expected real interest rate plus expected inflation. Relying on the commonly made assumption of a constant or mean-reverting real interest rate, an empirical version of the Fisher hypothesis can be written as

$$i_t = r^* + \gamma \pi_t + v_t,$$

(2)

where the constant r^* has the interpretation of the equilibrium real interest rate, the error term v_t is assumed to be a stationary ARMA process and γ should be equal to unity; see, for example, MacDonald and Murphy (1989).⁹

⁸ This finding would be consistent with the viewpoint of, for example, Cogley and Sargent (2001) and Stock and Watson (2006) that US inflation is a unit root process.

⁹ Note that even though the constant is interpreted as the equilibrium real interest rate in this setting, this does not mean that this variable needs to be stationary in practice. A unit root in the equilibrium real interest rate could accordingly be one reason for failing to find cointegration between the nominal interest rate and inflation.

Given the high persistence of nominal interest rates and inflation in many countries, a popular approach to test the Fisher hypothesis in more recent years has been to employ cointegration techniques; see, for example, Atkins (1989), MacDonald and Murphy (1989), Mishkin (1992), Wallace and Warner (1993), Evans and Lewis (1995), Crowder and Hoffman (1996), Payne and Ewing (1997), Junttila (2001) and Granville and Mallick (2004). Usage of cointegration techniques makes sense to some extent as it has been pointed out that the Fisher hypothesis is better interpreted as a long-run equilibrium condition (Summers, 1983). As stated above, a necessary condition for this modelling choice to be relevant is that both inflation and the nominal interest rate are unit root processes. The results presented above indicate that this appears to be true for the United States, but for Norway there is extremely strong evidence that the nominal interest rate and inflation have different orders of integration. Let us nevertheless turn to cointegration analysis to see if this can provide us with further information.

A cointegrated vector autoregression (VAR) can be written as

$$\Delta \mathbf{y}_{t} = \mathbf{\delta} + \mathbf{\Pi} \mathbf{y}_{t-1} + \sum_{j=1}^{p-1} \mathbf{F}_{j} \Delta \mathbf{y}_{t-j} + \mathbf{\varepsilon}_{t}, \qquad (3)$$

where \mathbf{y}_t is an $n \ge 1$ vector of variables that are assumed to be integrated of order one and $\mathbf{\varepsilon}_t$ is a $n \ge 1$ vector of innovations. Particular attention is paid to the rank of the matrix $\mathbf{\Pi}$ as this matrix will have reduced rank if the variables of the system are cointegrated; the rank will be equal to the number of cointegrating vectors. It should also be noted that $\mathbf{\Pi}$ only can have full rank if all variables in the system are stationary; see Taylor and Sarno (1998) and Österholm (2004).

Turning to our particular application, we can – if the nominal interest rate and inflation both are integrated of order one, and moreover, cointegrated – write the system as

$$\begin{pmatrix} \Delta i_t \\ \Delta \pi_t \end{pmatrix} = \boldsymbol{\delta} + \boldsymbol{\alpha} \boldsymbol{\beta}' \begin{pmatrix} i_{t-1} \\ \pi_{t-1} \end{pmatrix} + \sum_{j=1}^{p-1} \begin{pmatrix} f_{iij} & f_{i\pi j} \\ f_{\pi i j} & f_{\pi \pi j} \end{pmatrix} \begin{pmatrix} \Delta i_{t-j} \\ \Delta \pi_{t-j} \end{pmatrix} + \begin{pmatrix} \boldsymbol{\varepsilon}_t^i \\ \boldsymbol{\varepsilon}_t^\pi \end{pmatrix}$$
(4)

Submitted Manuscript

where $\boldsymbol{\alpha} = (\alpha_1 \quad \alpha_2)'$ and the cointegrating vector is given by $\boldsymbol{\beta}' = (\beta_1 \quad \beta_2)$. Regarding the constant, $\boldsymbol{\delta}$, a restriction has been imposed such that we do allow for an intercept in the cointegrating relationship but no drift in the variables.

Before estimating a cointegrated VAR though, we must first establish *i*) lag length for the VAR and *ii*) the number of cointegrating vectors. Lag length was determined by employing the Akaike (1974) information criterion to the bivariate VAR in levels. p = 2 and p = 8 were thereby established for Norway and the United States respectively. Testing for cointegration using the Johansen (1988, 1991) trace and maximum eigenvalue tests, we find that both the trace and maximum eigenvalue tests conclude that there is one cointegrating vector for Norway as well as the United States. Test statistics are reported in Table 2. Note also that these cointegration tests show that both variables cannot be stationary in either country as the rank then would be equal to two.

Table 2. Results from cointegration tests.

	Nor	Norway		United States	
	${m J}_{\it trace}$	J_{\max}	${m J}_{\it trace}$	J_{\max}	
$H_0: r = 0$	41.296*	38.015*	23.156*	18.168*	
$H_0: r = 1$	3.281	3.281	4.988	4.988	

 J_{trace} is the test statistic from Johansen's trace test for cointegrating rank.

 J_{max} is the test statistic from Johansen's maximum eigenvalue test for cointegrating rank. * significant at the 5% level

We next estimate the model in equation (4) for Norway, with one cointegrating vector and lag length set to p-1=1. This yields an estimate of the cointegrating vector¹⁰ of $\hat{\beta}' = (1 - 1.466)$. This estimate appears encouraging, as it is not very far from the most traditional interpretation of the Fisher hypothesis which suggests the cointegrating vector $\beta' = (1 - 1)$. We therefore next impose this restriction on the cointegrating vector and test whether the restriction is rejected by the data using a likelihood ratio test. Doing this, we find that the test statistic is 0.708; since the test statistic follows a χ^2 -distribution with one degree of freedom, the restriction is not rejected at the five percent level.

¹⁰ The constant term has been omitted for notational convenience.

So far it seems that the cointegration analysis has lent strong support for the Fisher hypothesis on the Norwegian data. One cointegrating vector was found in the system and we could not reject the hypothesis that this vector is $\beta' = (1 - 1)$. However, in this particular application we have – based on the unit-root tests – very strong reason to suspect that inflation is not a unit-root process. As stated above, this leads us to question the above finding that there is cointegration between inflation and the nominal interest rate above.

In order to establish whether the above finding of cointegration between Norwegian nominal interest rate and inflation is for real, we suggest that a final restriction should be tested. If the nominal interest rate is a unit-root process and inflation truly is stationary, we should not only find – which has been done above – that the matrix Π has rank one but also be unable to reject the restriction $\beta' = (0 \ 1)$. This restriction implies that inflation alone provides a cointegrating vector and the interpretation accordingly that it is stationary. Estimating the model with the restriction $\beta' = (0 \ 1)$ imposed, we find a test statistic of 3.006. As the test statistic follows a χ^2 -distribution with one degree of freedom, the null hypothesis can not be rejected at the five percent level.¹¹ Our conclusion is hence that the above result of cointegration between the nominal interest rate and inflation are integrated of different orders; no long-run equilibrium relationship can therefore exist between the two.

Finally, the model in equation (4), with one cointegrating vector and a lag length of p-1=7, is estimated on the US data. The estimated cointegrating vector is $\hat{\beta}' = (1 - 1.352)$ and when the restriction $\beta' = (1 - 1)$ is tested, the null hypothesis cannot be rejected. Recalling that we found some evidence of stationarity of the US inflation rate though, we should obviously scrutinise these results further. However, unlike what we found using the Norwegian data, stationarity of both US nominal interest rate and

¹¹ We could – despite the overwhelming evidence from the unit root tests – also test the hypothesis $\beta' = \begin{pmatrix} 1 & 0 \end{pmatrix}$ to investigate whether the nominal interest rate is judged stationary. Doing this, we get a test statistic of 34.728; this null hypothesis is hence forcefully rejected by the data.

inflation is clearly rejected; the test statistics associated with the likelihood ratio tests of the restrictions $\beta' = (1 \ 0)$ and $\beta' = (0 \ 1)$, which are shown in Table 3, are both clearly larger than the critical value from a χ^2 -distribution with one degree of freedom. Summing up, it hence seems that cointegration techniques provide an appropriate tool for the empirical analysis of the US data, since both the nominal interest rate and inflation appear to be I(1). In addition to cointegration between US nominal interest rate and inflation providing support for the Fisher hypothesis, we also find that the most traditional interpretation cannot be rejected by the data.

Table 3. Results from testir	ng restrictions	on the cointegrating	vector.
	Norway	United States	

	Norway	United States
$\mathbf{\beta}' = \begin{pmatrix} 1 & -1 \end{pmatrix}$	0.708	1.555
$\mathbf{\beta}' = \begin{pmatrix} 1 & 0 \end{pmatrix}$	34.728*	13.155*
$\mathbf{\beta}' = \begin{pmatrix} 0 & 1 \end{pmatrix}$	3.006	6.441*

* significant at the 5% level

3. Conclusions

This paper has investigated the time-series properties of Norwegian inflation and nominal interest rate using annual data from 1850 to 2004, employing both univariate unit-root tests and cointegration analysis. Our results unequivocally support the conclusion that Norwegian inflation is mean reverting whereas the interest rate is a unit-root process. This implies that the real interest rate is not a mean-reverting process – a finding in line with those of Rose (1988). The findings in this paper also raise questions regarding previous studies that have relied on cointegrating methods despite having found evidence of stationarity of the included variables; see, for example Crowder and Hoffman (1996) and Granville and Mallick (2004). We have shown that great care should be taken when cointegration techniques are applied to systems where some variables may be stationary processes. In particular, the cointegrating rank of the system, estimates of the cointegrating vectors and potential restrictions on these vectors are issues that all should be carefully scrutinised.

References

- Akaike, H. (1974), "A New Look at the Statistical Model Identification", *IEEE Transactions on Automatic Control* 19, 716-723.
- Atkins, F. J. (1989), "Co-Integration, Error Correction and the Fisher Effect", *Applied Economics* 21, 1611-1620.
- Basher, S. A. and Westerlund, J. (2006), "Is there Really a Unit Root in the Inflation Rate? More Evidence from Panel Data Models", Forthcoming in *Applied Economics Letters*.
- Campbell, J. and Shiller, R. J. (1991), "Yield Spreads and Interest Rate Movements: A Bird's Eye View", *Review of Economic Studies* 58, 495-514.
- Charemza, W. W., Hristova, D. and Burridge, P. (2005), "Is Inflation Stationary?", *Applied Economics* 37, 901-903.
- Cogley, T. and Sargent, T. J. (2001), "Evolving Post-World War II U.S. Inflation Dynamics", *NBER Macroeconomics Annual* 16, 331-373.
- Crowder, W. J. and Hoffman, D. L. (1996), "The Long-Run Relationship between Nominal Interest Rates and Inflation: The Fisher Equation Revisited", *Journal of Money, Credit, and Banking* 28, 102-118.
- Culver, S. E. and Papell, D. H. (1997), "Is there a Unit Root in the Inflation Rate? Evidence from Sequential Break and Panel Data Models", *Journal of Applied Econometrics* 12, 436-444.
- Eitrheim, Ø., Klovland, J. T and Qvigstad, J. F. (eds) (2004), *Historical Monetary Statistics for Norway 1819-2003*, Norges Bank Occasional Papers No. 35.
- Evans, M. and Lewis, K. (1995), "Do Expected Shifts in Inflation Affect Estimates of the Long-Run Fisher Relation?", *Journal of Finance* 50, 225-253.
- Fama, E. F. (1975), "Short-Term Interest Rates as Predictors of Inflation", American Economic Review 65, 269-282.
- Froot, K. A. and Rogoff, K. (1995), "Perspectives on PPP and Long-Run Real Exchange Rates", In: Grossman, G. and Rogoff, K. (eds), *Handbook of International Economics*, Vol. 3. North-Holland, Amsterdam.
- Granville, B. and Mallick, S. (2004), "Fisher Hypothesis: UK Evidence over a Century", *Applied Economics Letters* 11, 87-90.
- Johansen, S. (1988), "Statistical Analysis of Cointegration Vectors", *Journal of Economic Dynamics and Control* 12, 231-254.

- Johansen, S. (1991), "Estimation and Hypothesis Testing of Cointegration Vectors in Gaussian Vector Autoregressive Models", *Econometrica* 59, 1551-1580.
- Junttila, J. (2001), "Testing an Augmented Fisher Hypothesis for a Small Open Economy: The Case of Finland", *Journal of Macroeconomics* 23, 577-599.
- Kapetanios, G., Shin, Y. and Snell, A. (2003), "Testing for a Unit Root in the Nonlinear STAR Framework", *Journal of Econometrics* 112, 359-379.
- Kwiatkowski, D., Phillips, P. C. B., Schmidt, P. and Shin, Y. (1992), "Testing the Null Hypothesis of Stationarity Against the Alternative of a Unit Root: How Sure are We That Economic Time Series Have a Unit Root?", *Journal of Econometrics* 54, 159-178.
- Lee, J. and Strazicich, M. C. (2001), "Break Point Estimation and Spurious Rejections with Enodgenous Unit Root Tests", *Oxford Bulletin of Economics and Statistics* 63, 535-558.
- MacDonald, R. and Murphy, P. D. (1989), "Testing the Long Run Relationship between Nominal Interest Rates and Inflation Using Cointegration Techniques", *Applied Economics* 21, 439-447.
- Michael, P., Nobay, R. A. and Peel, D. A. (1997), "Transactions Costs and Nonlinear Adjustment in Real Exchange Rates: An Empirical Investigation", *Journal of Political Economy* 105(4), 862–879.
- Mills, T. C. and Stephenson, M. J. (1985), "An Empirical Analysis of the UK Treasury Bill Market", *Applied Economics* 17, 689-703.
- Mishkin, F. (1992), "Is the Fisher Effect for Real?", Journal of Monetary Economics 30, 195-215.
- Nunes, L., Newbold, P. and Kuan, C.-M. (1997), "Testing for Unit Roots with Breaks: Evindence on the Great Crash and the Unit Root Hypothesis Reconsidered", *Oxford Bulletin of Economics and Statistics* 59, 435-448.
- Österholm, P. (2004), "Killing Four Unit Root Birds in the US Economy with Three Panel Unit Root Test Stones", *Applied Economics Letters* 11, 213-216.
- Payne, J. E. and Ewing, B. T. (1997), "Evidence from Lesser Developed Countries on the Fisher Hypothesis: A Cointegration Analysis", *Applied Economics Letters* 4, 683-687.
- Perron, P. (1989), "The Great Crash, the Oil-Price Shock, and the Unit Root Hypothesis", *Econometrica* 57, 1361-1401.
- Phillips, P. C. B. and Perron, P. (1988), "Testing for Unit Roots in Time Series Regression", *Biometrika* 75, 335-346.

Rose, A. K. (1988), "Is the Real Interest Rate Stable?", Journal of Finance 43, 1095-1112.

- Said, S. E. and Dickey, D. A. (1984), "Testing for Unit Roots in Autoregressive Moving Average Models of Unknown Order", *Biometrika* 71, 599-607.
- Shiller, R. J. and Perron, P. (1985), "Testing the Random Walk Hypothesis: Power versus Frequency of Observation", *Economics Letters* 18, 381-386.
- Stock, J. H. and Watson, M. W. (2006), "Has Inflation Become Harder to Forecast?", NBER Working Paper No. 12324.
- Summers, L. H. (1983), "The Nonadjustment of Nominal Interest Rates: A Study of the Fisher Effect", In: Tobin, J. (ed) Macroeconomics, Prices and Quantities: Essays in Memory of Arthur M. Okun. Blackwell, Oxford.
- Taylor, M. P. and Sarno, L. (1998), "The Behaviour of Real Exchange Rates During the Post-Bretton Woods Period", *Journal of International Economics* 46, 281-312.
- Taylor, M. P., Peel, D. and Sarno, L. (2001), "Nonlinear Mean-Reversion in Real Exchange Rates: Toward a Solution to the Purchasing Power Parity Puzzles", *International Economic Review* 42, 1015-1042.
- Vogelsang, T. and Perron, P. (1998), "Additional Tests for a Unit Root Allowing for a Break in the Trend Function at an Unknown Time", *International Economic Review* 39, 1073-1100.
- Wallace, M. and Warner, J. (1993), "The Fisher Effect and the Term Structure of Interest Rates: Test of Cointegration." *Review of Economics and Statistics* 75, 320-324.
- Wu, J.-L. and Chen, S.-L. (2001), "Mean Reversion of Interest Rates in the Eurocurrency Market", Oxford Bulletin of Economics and Statistics 63, 459-474.
- Zivot, E. and Andrews, D. W. K. (1992), "Further Evidence on the Great Crash, the Oil-Price Shock and the Unit Root Hypothesis", *Journal of Business and Economic Statistics* 10, 251-270.